

Flinders Council

2022 ELECTION REPORT

Contents

- Local Government Elections in Tasmania
- Report on the 2022 Flinders Council Elections
- List of Councillors following the 2022 elections
- Councillor results
- Mayor and Deputy Mayor results



Local government elections in Tasmania

This booklet provides election details for the 2022 Flinders Council election, which was conducted in accordance with the *Local Government Act 1993*.

This booklet also contains details of any casual vacancies or elector polls that were conducted between the 2018 and 2022 council elections.

Statewide election results are published on the TEC website www.tec.tas.gov.au.

2022 Election timetable

Notice of election published

Nominations opened

Electoral rolls closed

Nominations closed

Nominations announced

Saturday 3 September

Monday 5 September

Thursday 8 September

Monday 19 September

Tuesday 20 September

Ballot material received by electors 3–7 October
Polling period 3–25 October

Close of poll 2pm Tuesday 25 October

Councillor casual vacancies

Councillor casual vacancies are filled by recount. Only unelected candidates from the relevant election may contest a recount. If there are no unelected candidates able to contest the recount, or the casual vacancy is also for the mayoral position, a by-election is held. A candidate elected at a recount or by-election serves until the next council election.

No casual vacancies are filled within 6 months of the next ordinary election, unless the vacancy results in the council unable to have a quorum.

Elector polls

A council may hold an elector poll on any issue it determines. A council may also be required to hold an elector poll following petitions from electors in accordance with Part 6 of the Act. A council is not bound by the result of an elector poll.

Electoral system

Elections for councillor positions are conducted using a system modelled on the Hare-Clark method of proportional representation used in Tasmanian House of Assembly elections.

Mayoral and deputy mayoral elections use a preferential system similar to that used for Tasmanian Legislative Council and federal House of Representatives elections.

Voting in Tasmanian local government elections is compulsory.

Andrew Hawkey ELECTORAL COMMISSIONER July 2023

Report on the 2022 Flinders Council elections

Elections were held for the positions of Mayor, Deputy Mayor and 7 Councillors, all for 4 year terms.

834 Flinders electors were enrolled for the 2022 elections, comprising 730 (87.53%) from the State House of Assembly roll and 104 (12.47%) from the General Manager's roll. 85.73% of Flinders Council electors returned their ballot papers in comparison with 84.79% statewide.

Flinders Councillors

Councillors are listed in order of their election.

Prior to the 2022 election

Mayor

REVIE, Annie

Deputy Mayor

WILLIAMS, David

Councillors

REVIE, Annie

BLYTH, Sharon

RHODES, Peter Frank

WILLIAMS, David

SUMMERS, Rachel

BURKE, Aaron

GRACE, Vanessa

Following the 2022 election

Mayor

SUMMERS, Rachel

Deputy Mayor

GRACE, Vanessa

Councillors

SUMMERS, Rachel

COX, Carol Denise

RHODES, Peter

GRACE, Vanessa

BURKE, Aaron

BLENKHORN, Garry

STOCKTON, Ken

The	can	did	at	es
Flinde	ers C	ound	cil	

enrolment 834

Councillor	7 Councillors - 9 candidates
BLENKHORN, Garry	Lady Barron
BURKE, Aaron	Ranga
COX, Carol Denise	Lady Barron
GRACE, Vanessa	Lackrana
NICOL, Linda	Palana
RHODES, Chris	Lackrana
RHODES, Peter	Whitemark
STOCKTON, Ken	Whitemark
SUMMERS, Rachel	Whitemark
Mayor	2 candidates
RHODES, Peter	Whitemark
SUMMERS, Rachel	Whitemark
Deputy Mayor	2 candidates
GRACE, Vanessa	Lackrana
STOCKTON, Ken	Whitemark

Flinders Council - 2022 Councillor election

Polling closed: 2pm Tuesday 25 October 2022 Returning officer: Jenny Hart Number to be elected: 7

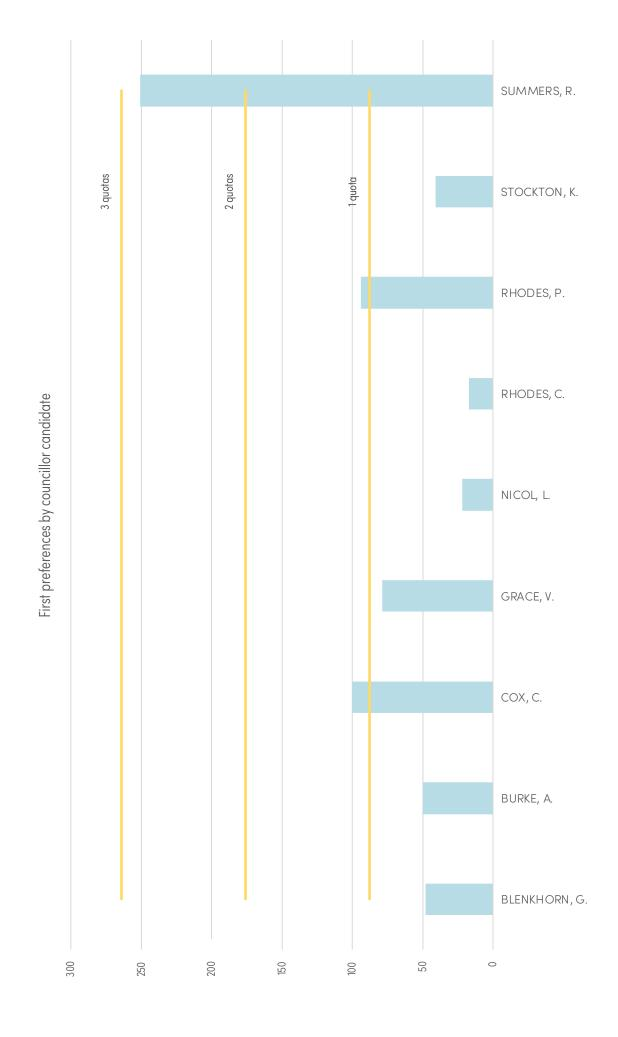
Candidates

Count	BLENKHORN, G.	BURKE, A.	COX, C.	GRACE, V.	NICOL, L.	RHODES, C.	RHODES, P.
1	48.00	50.00	100.00	79.00	22.00	17.00	94.00
2	8.44	20.13		108.45	5.19	1.29	
	56.44	70.13	100.00	187.45	27.19	18.29	94.00
3	1.20	5.76	-12.00		1.44	1.08	
	57.64	75.89	88.00	187.45	28.63	19.37	94.00
4	0.57	0.89			0.63	1.65	-6.00
	58.21	76.78	88.00	187.45	29.26	21.02	88.00
5	13.10	67.29		-99.45	8.93	1.19	
	71.31	144.07	88.00	88.00	38.19	22.21	88.00
6	24.31	-56.07			10.91	8.93	
	95.62	88.00	88.00	88.00	49.10	31.14	88.00
7	-7.62				1.08	1.55	
	88.00	88.00	88.00	88.00	50.18	32.69	88.00
8					2.00	-17.00	
	88.00	88.00	88.00	88.00	52.18	15.69	88.00

Electors enrolled:	834	Declarations admitted:	710	Informal ballot papers:	5
Declarations returned:	715	Rejection rate:	0.70%	Informality rate:	0.71%
Response rate:	85.73%	Ballot paper adjustment:	3	Formal ballot papers:	702
Declarations rejected:	5	Total ballot papers:	707	Quota =	88

Candidates (cont.)

STOCKTON, K.	SUMMERS, R.	Votes Exhausted	Loss (Gain) by Fraction	Total Votes	Remarks
41.00	251.00	0.00	0.00	702.00	SUMMERS, R. elected 1, COX, C. elected 2, RHODES, P. elected 3
19.48	-163.00	0.00	0.02		SUMMERS, R.'s surplus distributed
60.48	88.00	0.00	0.02	702.00	GRACE, V. elected 4
2.52		0.00	0.00		COX, C.'s surplus distributed
63.00	88.00	0.00	0.02	702.00	
2.23		0.00	0.03		RHODES, P.'s surplus distributed
65.23	88.00	0.00	0.05	702.00	
8.93		0.00	0.01		GRACE, V.'s surplus distributed
74.16	88.00	0.00	0.06	702.00	BURKE, A. elected 5
9.42		2.48	0.02		BURKE, A.'s surplus distributed
83.58	88.00	2.48	0.08	702.00	BLENKHORN, G. elected 6
2.33		2.64	0.02		BLENKHORN, G.'s surplus distributed
85.91	88.00	5.12	0.10	702.00	
12.00		3.00	0.00		RHODES, C. part excluded
97.91	88.00	8.12	0.10	702.00	STOCKTON, K. elected 7



Flinders Council - Mayor election

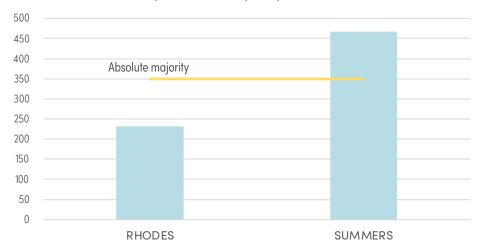
Polling closed: 2pm Tuesday 25 October 2022

Returning officer: Jenny Hart

Electors enrolled:	834	Ballot paper adjustment:	1
Declarations returned:	715	Total ballot papers:	709
Response rate:	85.73%	Informal ballot papers:	10
Declarations rejected:	5	Informality rate:	1.41%
Declarations admitted:	710	Formal ballot papers:	699

		Candidates					
		RHODES Peter	SUMMERS Rachel	Exhausted votes	Formal votes		
Count 1	First preferences	232	467	n/a	699	350	SUMMERS elected
	Percentage	33.19%	66.81%				

First preferences by mayor candidate



Flinders Council - Deputy Mayor election

Polling closed: 2pm Tuesday 25 October 2022

200

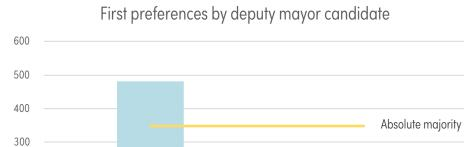
100

0

Returning officer: Jenny Hart

Electors enrolled:	834	Ballot paper adjustment:	1
Declarations returned:	715	Total ballot papers:	709
Response rate:	85.73%	Informal ballot papers:	17
Declarations rejected:	5	Informality rate:	2.40%
Declarations admitted:	710	Formal ballot papers:	692

		Candidates					
		GRACE Vanessa	STOCKTON Ken	Exhausted votes	Formal votes	Absolute majority	Remarks
Count 1	First preferences	482	210	n/a	692	347	GRACE elected
	Percentage	69.65%	30.35%				



STOCKTON

GRACE