



# Flinders Council 2018 election report

# Contents

- Local Government Elections in Tasmania
- Report on the 2018 Flinders Council Elections
- List of Councillors following the 2018 elections
- Councillor results
- Mayor and Deputy Mayor results

# **Local Government Elections in Tasmania**

The 2018 Flinders Council election was conducted by the Tasmanian Electoral Commission in accordance with the *Local Government Act* 1993.

Candidate information booklets and complete election results for the state are published on the TEC website www.tec.tas.gov.au.

### 2018 Election timetable

Notice of election published Saturday 8 September

Nominations opened 9am Monday 10 September
Electoral rolls closed 6pm Thursday 13 September
Nominations closed 12 noon Monday 24 September
Nominations announced 12 noon Tuesday 25 September

Ballot material received by electors 8–12 October
Polling period 8–30 October

Close of poll 10am Tuesday 30 October

### Councillor casual vacancies

Councillor casual vacancies are filled by recount. Only unelected candidates from the relevant election may contest a recount. If there are no unelected candidates able to contest the recount, or the casual vacancy is also for the mayoral position, a by-election is held. A candidate elected at a recount or by-election serves until the next council election.

No casual vacancies are filled within 6 months of the next ordinary election, unless the vacancy results in the council unable to have a quorum.

# **Elector polls**

A council may hold an elector poll on any issue it determines. A council may also be required to hold an elector poll following petitions from electors in accordance with Part 6 of the Act. A council is not bound by the result of an elector poll.

# **Electoral system**

Elections for councillor positions are conducted using a system modelled on the Hare-Clark method of proportional representation used in Tasmanian House of Assembly elections.

Mayoral and deputy mayoral elections use a preferential system similar to that used for Tasmanian Legislative Council and federal House of Representatives elections.

Voting in Tasmanian local government elections is not compulsory.

Andrew Hawkey ELECTORAL COMMISSIONER July 2019

# **Report on the 2018 Flinders Council Elections**

Elections were held for the positions of Mayor, Deputy Mayor and 7 Councillors, all for 4 year terms.

825 Flinders electors were enrolled for the 2018 elections, comprising 695 (84.24%) from the State House of Assembly roll and 130 (15.76%) from the General Manager's roll.

82.91% of Flinders electors returned their ballot papers in comparison with 58.72% statewide.

### **Flinders Councillors**

Councillors are listed in order of their election.

Prior to the 2018 elections	Following the 2018 elections
-----------------------------	------------------------------

Mayor Mayor

COX, Carol D REVIE, Annie

Deputy MayorDeputy MayorCOBHAM, MarcWILLIAMS, David

7 Councillors
COX, Carol D
REVIE, Annie
WILLIS, Gerald
BLYTH, Sharon

COBHAM, Marc RHODES, Peter Frank

WILLIAMS, David

STOCKTON, Ken

SUMMERS, Rachel

RHODES, Chris BURKE, Aaron RHODES, Peter Frank GRACE, Vanessa

# MEDIA RELEASE - 2018 LOCAL GOVERNMENT ELECTIONS

# The candidates

Flinders Council		enrolment 825
Councillor	10 candidates (7 to be elected)	
APPS, Annabel (Bel)		Whitemark
BLYTH, Sharon		Whitemark
BURKE, Aaron		Bridport
GRACE, Vanessa		Lackrana
REVIE, Annie		Whitemark
RHODES, Chris		Lackrana
RHODES, Peter Frank		Whitemark
ROSE, Mick		Whitemark
SUMMERS, Rachel		Whitemark
WILLIAMS, David		Lady Barron
Mayor	2 candidates	
REVIE, Annie		Whitemark
RHODES, Peter Frank		Whitemark
Deputy Mayor	4 candidates	
BLYTH, Sharon		Whitemark
RHODES, Chris		Lackrana
SUMMERS, Rachel		Whitemark
WILLIAMS, David		Lady Barron

# Flinders Council - 2018 Councillor election

Polling closed at 10am 30 October 2018

Number to be elected: 7

Returning Officer: Ashley Cooper

Electors enrolled: 825
Declarations returned: 684

Response rate: 82.91%

Declarations rejected: 7 Declarations admitted: 677

Rejection rate: 1.02%

Count	APPS, A	всутн, ѕ	BURKE, A	GRACE, V	REVIE, A	RHODES, C	RHODES, P	ROSE, M	SUMMERS, R	WILLIAMS, D
1	14.00	96.00	65.00	47.00	149.00	32.00	92.00	30.00	57.00	89.00
2	6.54		11.34	11.77	- 65.00	1.74		11.34	22.24	
	20.54	96.00	76.34	58.77	84.00	33.74	92.00	41.34	79.24	89.00
3	0.37	- 12.00	2.62	3.25		1.12		1.37	3.25	
	20.91	84.00	78.96	62.02	84.00	34.86	92.00	42.71	82.49	89.00
4	0.00		1.21	1.39		4.60	- 8.00	0.69	0.08	
	20.91	84.00	80.17	63.41	84.00	39.46	84.00	43.40	82.57	89.00
5	0.11		0.95	1.17		0.28		1.29	1.17	- 5.00
	21.02	84.00	81.12	64.58	84.00	39.74	84.00	44.69	83.74	84.00
6	- 14.00		1.00	5.00		0.00		4.00	4.00	
	7.02	84.00	82.12	69.58	84.00	39.74	84.00	48.69	87.74	84.00
7 to 9	- 7.02		0.99	1.53		0.00		4.48		
	0.00	84.00	83.11	71.11	84.00	39.74	84.00	53.17	87.74	84.00
10			0.93	2.80		0.00		0.00	- 3.74	
		84.00	84.04	73.91	84.00	39.74	84.00	53.17	84.00	84.00
11			- 0.04	0.04		0.00		0.00		
		84.00	84.00	73.95	84.00	39.74	84.00	53.17	84.00	84.00
12				18.00		- 32.00		14.00		
		84.00	84.00	91.95	84.00	7.74	84.00	67.17	84.00	84.00

Ballot paper adjustment: 1

Formal Votes: 671

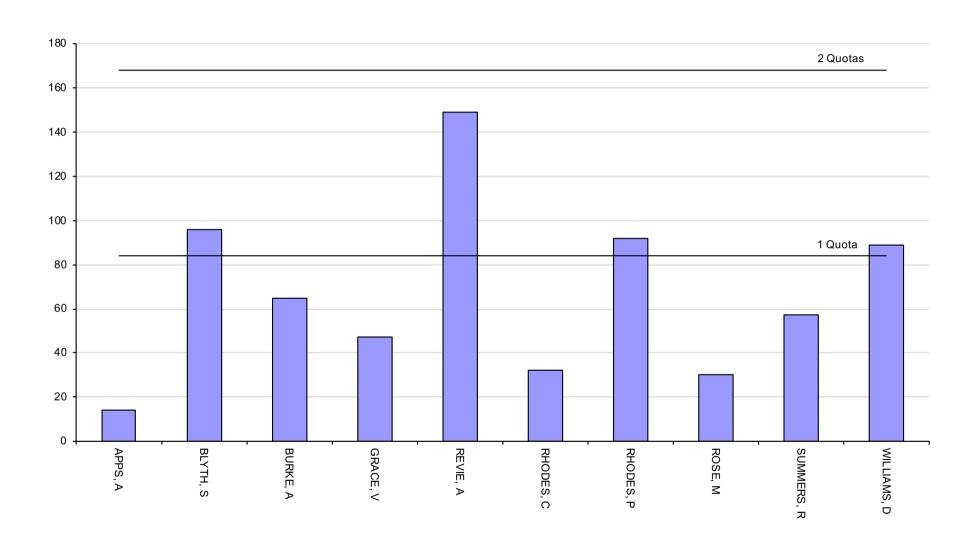
Total ballot papers: 676

Informal ballot papers: 5 Informality rate: 0.74%

Quota = 84

Votes Exhausted	Loss (Gain) by Fraction	Total Votes	Remarks		
	0.00	671.00	REVIE, A elected 1, BLYTH, S elected 2, RHODES, P elected 3, WILLIAMS, D elected 4		
	0.03		REVIE, A's surplus distributed		
•	0.03	671.00			
	0.02		BLYTH, S's surplus distributed		
·	0.05	671.00			
	0.03		RHODES, P's surplus distributed		
'	0.08	671.00			
	0.03		WILLIAMS, D's surplus distributed		
	0.11	671.00			
	0.00		APPS, A part excluded		
	0.11	671.00	SUMMERS, R elected 5		
	0.02		APPS, A excluded		
	0.13	671.00			
	0.01		SUMMERS, R's surplus distributed		
	0.14	671.00	BURKE, A elected 6		
	0.00		BURKE, A's surplus distributed		
	0.14	671.00			
0.00	0.00		RHODES, C part excluded		
0.00	0.14	671.00	GRACE, V elected 7		

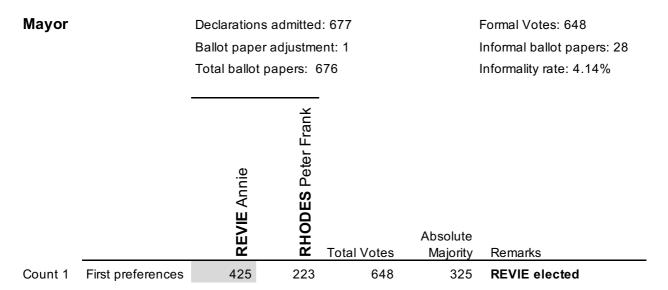
# 2018 Flinders Councillor election - first preferences



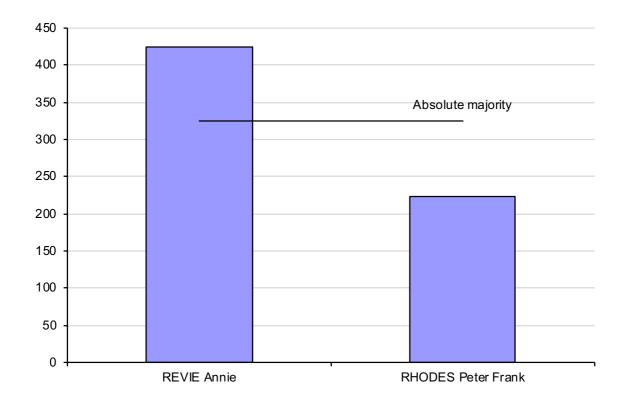
# **Flinders Council**

Polling closed at 10am 30 October 2018

Returning Officer: Ashley Cooper



# 2018 Flinders Mayor election - first preferences



# **Flinders Council**

Polling closed at 10am 30 October 2018 Returning Officer: Ashley Cooper

Deputy Mayor

Declarations admitted: 677 Ballot paper adjustment: 1 Total ballot papers: 676 Formal Votes: 669 Informal ballot papers: 7 Informality rate: 1.04%

		BLYTH Sharon	RHODES Chris	SUMMERS Rache	WILLIAMS David	Exhausted	Total Votes	Absolute Majority	Remarks
Count 1	Progress Total	191	96	108	274	0	669	335	First preferences
Count 2	Votes transferred	54	-96	14	16	12			RHODES excluded
	Progress Total	245	0	122	290	12	669	329	
Count 3	Votes transferred	67		-122	42	13			SUMMERS excluded
	Progress Total	312		0	332	25	669	323	WILLIAMS elected

# 2018 Flinders Deputy Mayor election - first preferences

