



Northern Midlands Council 2018 election report

Contents

- Local Government Elections in Tasmania
- Report on the 2018 Northern Midlands Council Elections
- List of Councillors following the 2018 elections
- Councillor results
- Mayor and Deputy Mayor results

Local Government Elections in Tasmania

The 2018 Northern Midlands Council election was conducted by the Tasmanian Electoral Commission in accordance with the *Local Government Act 1993*.

Candidate information booklets and complete election results for the state are published on the TEC website www.tec.tas.gov.au.

2018 Election timetable

Notice of election published Saturday 8 September

Nominations opened 9am Monday 10 September
Electoral rolls closed 6pm Thursday 13 September
Nominations closed 12 noon Monday 24 September
Nominations announced 12 noon Tuesday 25 September

Ballot material received by electors 8–12 October
Polling period 8–30 October

Close of poll 10am Tuesday 30 October

Councillor casual vacancies

Councillor casual vacancies are filled by recount. Only unelected candidates from the relevant election may contest a recount. If there are no unelected candidates able to contest the recount, or the casual vacancy is also for the mayoral position, a by-election is held. A candidate elected at a recount or by-election serves until the next council election.

No casual vacancies are filled within 6 months of the next ordinary election, unless the vacancy results in the council unable to have a quorum.

Elector polls

A council may hold an elector poll on any issue it determines. A council may also be required to hold an elector poll following petitions from electors in accordance with Part 6 of the Act. A council is not bound by the result of an elector poll.

Electoral system

Elections for councillor positions are conducted using a system modelled on the Hare-Clark method of proportional representation used in Tasmanian House of Assembly elections.

Mayoral and deputy mayoral elections use a preferential system similar to that used for Tasmanian Legislative Council and federal House of Representatives elections.

Voting in Tasmanian local government elections is not compulsory.

Andrew Hawkey ELECTORAL COMMISSIONER July 2019

Report on the 2018 Northern Midlands Council Elections

Elections were held for the positions of Mayor, Deputy Mayor and 9 Councillors, all for 4 year terms.

10 123 Northern Midlands electors were enrolled for the 2018 elections, comprising 9 990 (98.69%) from the State House of Assembly roll and 133 (1.31%) from the General Manager's roll.

61.78% of Northern Midlands electors returned their ballot papers in comparison with 58.72% statewide.

CALVERT, Andrew

Northern Midlands Councillors

GORDON, Leisa

Councillors are listed in order of their election.

Prior to the 2018 elections	Following the 2018 elections				
Mayor	Mayor				
DOWNIE, David	KNOWLES, Mary				
Deputy Mayor	Deputy Mayor				
GOSS, Richard	GOSS, Richard				

GOSS, Nichard	GOSS, Richard
9 Councillors	9 Councillors
DOWNIE, David	ADAMS, Dick
ADAMS, Dick	KNOWLES, Mary
GOSS, Richard	DAVIS, Jan
LAMBERT, Janet	LAMBERT, Janet
POLLEY, Michael	GOSS, Richard
CALVERT, Andrew	POLLEY, Michael
KNOWLES, Mary	BROOKS, Matthew
GONINON, lan	GONINON, lan

The candidates

Northern Midlands	Council	enrolment 10 123
Councillor	15 candidates (9 to be elec	cted)
ADAMS, Dick	,	Longford
BOLTON, Jennifer		Ross
BROOKS, Matthew		Longford
CALVERT, Andrew		Longford
CLARKE, Joanne		Longford
DAVIS, Jan		Perth
GONINON, Ian		Devon Hills
GORDON, Leisa		Conara
GOSS, Richard		Longford
KNOWLES, Mary		Rossarden
LAMBERT, Janet		Devon Hills
PEART, Kim		Ross
POLLEY, Michael		Longford
READ, James		Longford
TUBB, Neil		Longford
Mayor	4 candidates	
ADAMS, Dick		Longford
DAVIS, Jan		Perth
KNOWLES, Mary		Rossarden
PEART, Kim		Ross
Deputy Mayor	2 candidates	
GOSS, Richard		Longford
LAMBERT, Janet		Devon Hills

Northern Midlands Council - 2018 Councillor election

Polling closed at 10am 30 October 2018

Number to be elected: 9 Returning Officer: Meegan Spurr Electors enrolled: 10 123
Declarations returned: 6 254

Response rate: 61.78% Rejection rate: 1.46%

Declarations rejected: 91

Declarations admitted: 6 163

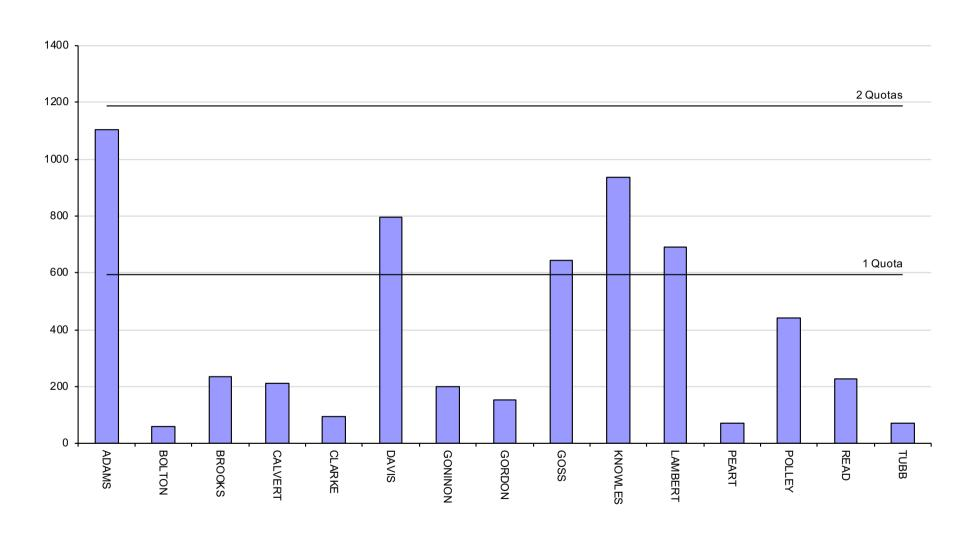
Count	ADAMS	BOLTON	BROOKS	CALVERT	CLARKE	DAVIS	GONINON	GORDON	SSOS	KNOWLES	LAMBERT	PEART
1	1103.00	58.00	236.00	213.00	96.00	796.00	199.00	152.00	643.00	936.00	692.00	72.00
2	- 509.00	19.38	40.60	35.99	29.99		40.60	27.22				47.53
	594.00	77.38	276.60	248.99	125.99	796.00	239.60	179.22	643.00	936.00	692.00	119.53
3		27.40	36.53	52.24	39.09		51.15	61.01		- 342.00		36.90
	594.00	104.78	313.13	301.23	165.08	796.00	290.75	240.23	643.00	594.00	692.00	156.43
4		7.86	15.22	51.51	22.07	- 202.00	40.85	18.52				21.57
	594.00	112.64	328.35	352.74	187.15	594.00	331.60	258.75	643.00	594.00	692.00	178.00
5		8.92	14.16	11.75	14.30		15.29	12.60			- 98.00	7.93
	594.00	121.56	342.51	364.49	201.45	594.00	346.89	271.35	643.00	594.00	594.00	185.93
6		2.66	9.67	8.53	4.64		7.62	2.20	- 49.00			5.02
	594.00	124.22	352.18	373.02	206.09	594.00	354.51	273.55	594.00	594.00	594.00	190.95
7		2.60	11.59	10.42	4.16		12.63	3.90				5.60
	594.00	126.82	363.77	383.44	210.25	594.00	367.14	277.45	594.00	594.00	594.00	196.55
8 to 14		- 126.82	13.36	10.36	13.68		11.92	37.04				29.38
	594.00	0.00	377.13	393.80	223.93	594.00	379.06	314.49	594.00	594.00	594.00	225.93
15 to 21			35.28	12.58	10.19		17.57	13.19				20.69
	594.00	_	412.41	406.38	234.12	594.00	396.63	327.68	594.00	594.00	594.00	246.62
22 to 28		_	60.52	29.78	- 234.12		26.61	50.34				31.99
	594.00		472.93	436.16	0.00	594.00	423.24	378.02	594.00	594.00	594.00	278.61
29 to 35		_	42.88	44.68			67.90	72.59				- 278.61
	594.00		515.81	480.84		594.00	491.14	450.61	594.00	594.00	594.00	0.00
36		_	102.00	58.00			65.00	52.00				
	594.00		617.81	538.84		594.00	556.14	502.61	594.00	594.00	594.00	
37 to 40				39.39			41.60	51.37				
	594.00		617.81	578.23		594.00	597.74	553.98	594.00	594.00	594.00	
41 to 42				9.23				5.46				
	594.00		617.81	587.46		594.00	597.74	559.44	594.00	594.00	594.00	
43			- 23.81	12.13				10.27				
	594.00		594.00	599.59		594.00	597.74	569.71	594.00	594.00	594.00	

Ballot paper adjustment: 27 Total ballot papers: 6 136 Formal Votes: 5 935 Informal ballot papers: 201 Informality rate: 3.28%

Quota = 594

POLLEY	READ	TUBB	Votes Exhausted	Loss (Gain) by Fraction	Total Votes	Remarks
441.00	228.00	70.00		0.00	5935.00	ADAMS elected 1, KNOWLES elected 2, DAVIS elected 3, LAMBERT elected 4, GOSS elected 5
213.19	29.07	25.38		0.05		ADAMS' surplus distributed
654.19	257.07	95.38		0.05	5935.00	POLLEY elected 6
	21.19	16.44		0.05		KNOWLES' surplus distributed
654.19	278.26	111.82	-	0.10	5935.00	
	13.95	10.40		0.05		DAVIS' surplus distributed
654.19	292.21	122.22	-	0.15	5935.00	
	8.63	4.39		0.03		LAMBERT's surplus distributed
654.19	300.84	126.61	-	0.18	5935.00	
	5.48	3.12		0.06		GOSS' surplus distributed
654.19	306.32	129.73	-	0.24	5935.00	
- 60.19	4.82	4.42		0.05		POLLEY's surplus distributed
594.00	311.14	134.15	-	0.29	5935.00	
	6.61	4.26		0.21		BOLTON excluded
594.00	317.75	138.41	=	0.50	5935.00	
	28.75	- 138.41		0.16		TUBB excluded
594.00	346.50	0.00		0.66	5935.00	
	34.84			0.04		CLARKE excluded
594.00	381.34		•	0.70	5935.00	
	48.00		2.51	0.05		PEART excluded
594.00	429.34		2.51	0.75	5935.00	
	- 279.00		2.00	0.00		READ part excluded
594.00	150.34		4.51	0.75	5935.00	BROOKS elected 7
	- 135.05		2.72	(0.03)		READ part excluded
594.00	15.29		7.23	0.72	5935.00	GONINON elected 8
	- 15.29		0.61	(0.01)		READ excluded
594.00	0.00		7.84	0.71	5935.00	
			1.40	0.01		BROOKS' surplus distributed
594.00			9.24	0.72	5935.00	CALVERT elected 9

2018 Northern Midlands Councillor election - first preferences



Northern Midlands Council

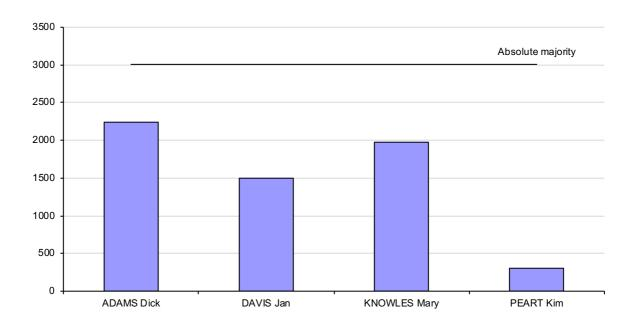
Polling closed at 10am 30 October 2018 Returning Officer: Meegan Spurr

Mayor Declarations admitted: 6 163
Ballot paper adjustment: 33
Total ballot papers: 6 130

Formal Votes: 6 015 Informal ballot papers: 115 Informality rate: 1.88%

	_	ADAMS Dick	DAVIS Jan	KNOWLES Mary	PEART Kim	Exhausted	Total Votes	Absolute Majority	Remarks
Count 1	Progress Total	2239	1493	1978	305		6015	3008	First preferences
Count 2	Votes transferred	67	85	132	-305	21			PEART excluded
	Progress Total	2306	1578	2110	0	21	6015	2998	
Count 3	Votes transferred	372	-1578	1061	_	145			DAVIS excluded
	Progress Total	2678	0	3171	_	166	6015	2925	KNOWLES elected

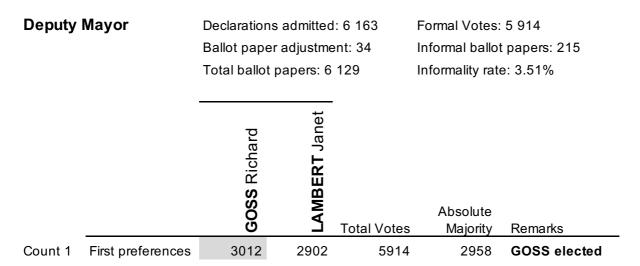
2018 Northern Midlands Mayor election - first preferences



Northern Midlands Council

Polling closed at 10am 30 October 2018

Returning Officer: Meegan Spurr



2018 Northern Midlands Deputy Mayor election - first preferences

