Tasmanian Electoral Commission



Tasman Council 2018 election report

Contents

- Local Government Elections in Tasmania
- Report on the 2018 Tasman Council Elections
- List of Councillors following the 2018 elections
- Councillor results
- Mayor and Deputy Mayor results
- Recount results

Local Government Elections in Tasmania

The 2018 Tasman Council election was conducted by the Tasmanian Electoral Commission in accordance with the *Local Government Act* 1993.

Candidate information booklets and complete election results for the state are published on the TEC website www.tec.tas.gov.au.

Saturday 8 September
9am Monday 10 September
6pm Thursday 13 September
12 noon Monday 24 September
12 noon Tuesday 25 September
8–12 October
8–30 October
10am Tuesday 30 October

Councillor casual vacancies

Councillor casual vacancies are filled by recount. Only unelected candidates from the relevant election may contest a recount. If there are no unelected candidates able to contest the recount, or the casual vacancy is also for the mayoral position, a by-election is held. A candidate elected at a recount or by-election serves until the next council election.

No casual vacancies are filled within 6 months of the next ordinary election, unless the vacancy results in the council unable to have a quorum.

Elector polls

A council may hold an elector poll on any issue it determines. A council may also be required to hold an elector poll following petitions from electors in accordance with Part 6 of the Act. A council is not bound by the result of an elector poll.

Electoral system

Elections for councillor positions are conducted using a system modelled on the Hare-Clark method of proportional representation used in Tasmanian House of Assembly elections.

Mayoral and deputy mayoral elections use a preferential system similar to that used for Tasmanian Legislative Council and federal House of Representatives elections.

Voting in Tasmanian local government elections is not compulsory.

Andrew Hawkey ELECTORAL COMMISSIONER July 2019

Report on the 2018 Tasman Council Elections

Elections were held for the positions of Mayor, Deputy Mayor and 7 Councillors, all for 4 year terms.

2 372 Tasman electors were enrolled for the 2018 elections, comprising 1 862 (78.50%) from the State House of Assembly roll and 510 (21.50%) from the General Manager's roll.

71.25% of Tasman electors returned their ballot papers in comparison with 58.72% statewide.

Tasman Councillors

Councillors are listed in order of their election.

Prior to the 2018 elections	Following the 2018 elections
Mayor	Mayor
HEYWARD, Roseanne	SPAULDING, Kelly
Deputy Mayor	Deputy Mayor
SPAULDING, Kelly	STACEY, Maria
7 Councillors	7 Councillors
HEYWARD, Roseanne	STACEY, Maria
HULL, Alan	SPAULDING, Kelly
STACEY, Maria	FENERTY, Pam
FENERTY, Pam	BARWICK, Jan
SPAULDING, Kelly	BEARD, David
MOSER, Dave*	GRIFFITHS, Andy
SKEGGS, Glenn*	GARRETT, Casey
* · · · · · ·	

* elected by recount

Recounts between the 2014 and 2018 elections

A recount was conducted on 15 January 2016, to fill a vacancy for councillor on the Tasman Council following the death of Roger Larner on 27 December 2015. Four unelected candidates from the 2014 Tasman Council election contested the recount. An abstract of the count is at the back of this report.

A recount was conducted on 13 September 2016, to fill a vacancy for councillor on the Tasman Council following the resignation of David MacDonald on 2 September 2016. Three unelected candidates from the 2014 Tasman Council election contested the recount. An abstract of the count is at the back of this report.

MEDIA RELEASE - 2018 LOCAL GOVERNMENT ELECTIONS

The candidates

Tasman Council

enrolment 2 372

Councillor	16 candidates (7 to be elected)
BARWICK, Jan	White Beach
BEARD, David	Tranmere
EARNSHAW, Mick	Port Arthur
FAZACKERLEY, Joan	Nubeena
FENERTY, Pam	Eaglehawk Neck
GARRETT, Casey	Nubeena
GRIFFITHS, Andy	Nubeena
HULL, Alan	Sloping Main
KELLEHER, Daniel	Premaydena
NUTTING, Ellen	Premaydena
SMITH, John	Highcroft
SPAULDING, Kelly	Highcroft
STACEY, Maria	Nubeena
STOKES, Clifford (Dan)	Nubeena
TOMLINSON, Rhonda	Nubeena
ZABUKOVEC, Rob	Murdunna

Mayor	1 candidate – no ballot required	
SPAULDING, Kelly		Highcroft

Deputy Mayor	2 candidates
FENERTY, Pam	Eaglehawk Neck
STACEY, Maria	Nubeena

Tasman Council - 2018 Councillor election

Polling closed at 10am 30 October 2018 Number to be elected: 7 Returning Officer: Ms Justin Meeker Electors enrolled: 2 372 Declarations returned: 1 690 Response rate: 71.25% Declarations rejected: 26 Declarations admitted: 1 664 Rejection rate: 1.54%

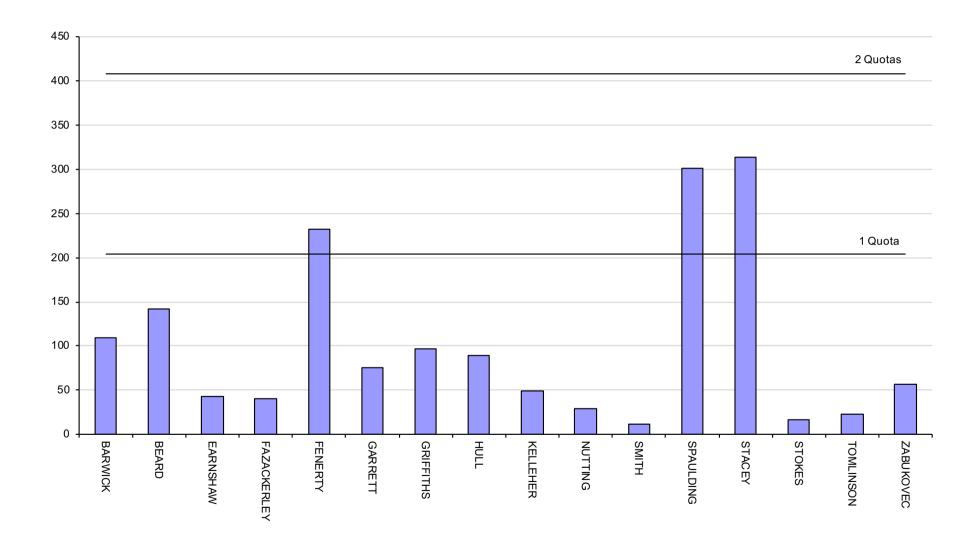
– Count	BARWICK	BEARD	EARNSHAW	FAZACKERLEY	FENERTY	GARRETT	GRIFFITHS	HULL	KELLEHER	NUTTING	SMITH
1	109.00	142.00	43.00	40.00	232.00	76.00	97.00	89.00	49.00	29.00	11.00
2	6.26	17.41	5.22	4.17		13.23	36.91	3.83	0.69	3.48	0.34
	115.26	159.41	48.22	44.17	232.00	89.23	133.91	92.83	49.69	32.48	11.34
3	20.30	8.70	2.57	11.27		5.47	9.99	13.53	5.47	7.08	0.64
	135.56	168.11	50.79	55.44	232.00	94.70	143.90	106.36	55.16	39.56	11.98
4	5.55	2.29	1.44	3.49	- 28.00	1.44	2.05	4.82	1.56	2.77	0.48
	141.11	170.40	52.23	58.93	204.00	96.14	145.95	111.18	56.72	42.33	12.46
5 to 8	3.24	1.00	0.00	1.12		0.00	0.34	2.64	2.12	0.00	- 12.46
	144.35	171.40	52.23	60.05	204.00	96.14	146.29	113.82	58.84	42.33	0.00
9 to 12	1.76	1.00	0.46	3.00		4.00	1.66	5.64	1.98	4.02	
	146.11	172.40	52.69	63.05	204.00	100.14	147.95	119.46	60.82	46.35	
13 to 16	3.33	2.71	4.66	0.00		5.28	4.00	0.00	1.32	0.00	
	149.44	175.11	57.35	63.05	204.00	105.42	151.95	119.46	62.14	46.35	
17 to 20	5.93	0.12	5.33	9.69		5.04	6.34	7.46	3.76	- 46.35	
	155.37	175.23	62.68	72.74	204.00	110.46	158.29	126.92	65.90	0.00	
21 to 24	2.34	9.10	- 62.68	6.12		16.04	13.95	1.76	7.57		
	157.71	184.33	0.00	78.86	204.00	126.50	172.24	128.68	73.47		
25 to 28	19.53	8.76	_	6.00		11.45	10.66	11.97	- 73.47		
	177.24	193.09		84.86	204.00	137.95	182.90	140.65	0.00		
29 to 31	29.58	3.96	_	- 79.33		11.30	7.30	20.85			
	206.82	197.05		5.53	204.00	149.25	190.20	161.50			
32		0.36	_	- 5.53		0.60	0.72	3.25			
	206.82	197.41		0.00	204.00	149.85	190.92	164.75			
33	- 2.82	0.00				0.00	0.15	2.34			
	204.00	197.41			204.00	149.85	191.07	167.09			
34		36.00				20.00	11.00	10.00			
	204.00	233.41			204.00	169.85	202.07	177.09			
35						6.61	7.31	1.04			
	204.00	233.41			204.00	176.46	209.38	178.13			
36 to 38						5.02		2.15			
	204.00	233.41			204.00	181.48	209.38	180.28			
39		- 29.41				24.50		4.08			
_	204.00	204.00			204.00	205.98	209.38	184.36			

Ballot paper adjustment: 3 Total ballot papers: 1 661 Formal Votes: 1 628 Informal ballot papers: 33 Informality rate: 1.99%

Quota = 204

SPAULDING	STACEY	STOKES	TOMLINSON	ZABUKOVEC	Votes Exhausted	Loss (Gain) by Fraction	Total Votes	Remarks
301.00	313.00	17.00	23.00	57.00		0.00	1628.00	STACEY elected 1, SPAULDING elected 2, FENERTY elected 3
	- 109.00	1.39	6.96	9.05		0.06		STACEY's surplus distributed
301.00	204.00	18.39	29.96	66.05	_	0.06	1628.00	
- 97.00		5.80	2.57	3.54	_	0.07		SPAULDING's surplus distributed
204.00	204.00	24.19	32.53	69.59	_	0.13	1628.00	
		0.84	0.12	1.08		0.07		FENERTY's surplus distributed
204.00	204.00	25.03	32.65	70.67		0.20	1628.00	
		1.00	0.00	1.00	_	0.00		SMITH excluded
204.00	204.00	26.03	32.65	71.67	_	0.20	1628.00	
		- 26.03	0.12	2.34	_	0.05		STOKES excluded
204.00	204.00	0.00	32.77	74.01	_	0.25	1628.00	
			- 32.77	11.44	_	0.03		TOMLINSON excluded
204.00	204.00		0.00	85.45	_	0.28	1628.00	
			_	2.63	_	0.05		NUTTING excluded
204.00	204.00			88.08	_	0.33	1628.00	
			_	5.78	_	0.02		EARNSHAW excluded
204.00	204.00			93.86	_	0.35	1628.00	
			_	4.10	1.00	0.00		KELLEHER excluded
204.00	204.00			97.96	1.00	0.35	1628.00	
			_	3.30	3.00	0.04		FAZACKERLEY part excluded
204.00	204.00			101.26	4.00	0.39	1628.00	BARWICK elected 4
			_	0.48	0.12	0.00		FAZACKERLEY excluded
204.00	204.00			101.74	4.12	0.39	1628.00	
			_	0.15	0.15	0.03		BARWICK's surplus distributed
204.00	204.00			101.89	4.27	0.42	1628.00	
			_	- 78.00	1.00	0.00		ZABUKOVEC part excluded
204.00	204.00			23.89	5.27	0.42	1628.00	BEARD elected 5
			_	- 15.28	0.34	(0.02)		ZABUKOVEC part excluded
204.00	204.00		_	8.61	5.61	0.40	1628.00	GRIFFITHS elected 6,
			_	- 8.61	1.44	0.00		ZABUKOVEC excluded
204.00	204.00		_	0.00	7.05	0.40	1628.00	
					0.81	0.02		BEARD's surplus distributed
204.00	204.00				7.86	0.42	1628.00	GARRETT elected 7

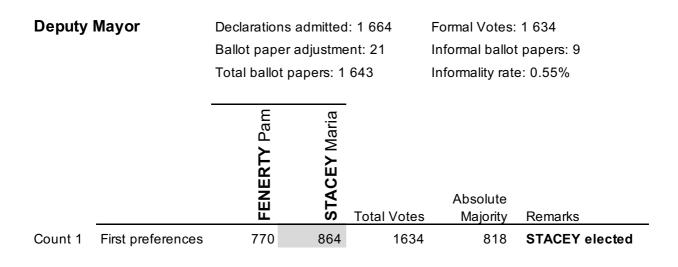
2018 Tasman Councillor election - first preferences



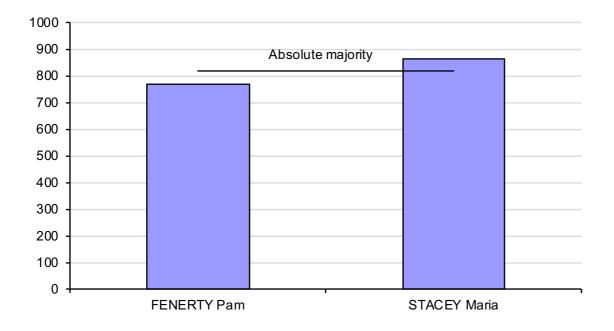
Tasman Council

Polling closed at 10am 30 October 2018 Returning Officer: Ms Justin Meeker

Mayor — Kelly Spaulding (elected unopposed)



2018 Tasman Deputy Mayor election - first preferences



Tasman Council Councillor Recount

Recount due to death of Roger Larner 15 January 2016

	ALEXANDER Gary	MOSER Dave	SELF Roger	SKEGGS Glenn	Exhausted Votes	Lost by fraction	Total Votes	Absolute majority	Remarks
Count 1 Total	52.38	60.64	46.19	36.81	2.96	0.02	199.00	98.02	Distribution of LARNER
Count 2 Votes transferred	7.23	12.57	15.01	- 36.81	2.01				SKEGGS excluded
Progress total	59.60	73.20	61.20	0.00	4.97	0.03	199.00	97.01	
Count 3 Votes transferred	- 59.60	31.24	25.25		3.11	0.05			ALEXANDER excluded
Progress total	0.00	104.44	86.45		8.08	0.08	199.00	95.45	MOSER elected

Tasman Council Councillor Recount

Recount due to resignation of David MacDonald 13 September 2016

			Candidates		-				
		ALEXANDER Gary	SELF Roger	SKEGGS Glenn	Exhausted Votes	Lost by fraction	Total Votes	Absolute majority	Remarks
Count 1	Total	68.09	30.04	98.22	2.59	0.06	199.00	98.21	Skeggs Elected